C Accumulation USD | Data as at 30.06.2025

Fund objectives and investment policy

The fund aims to provide capital growth by investing in equities of companies worldwide that the investment manager believes will benefit from the changing requirements of modern consumers.

Above is the Investment Objective of the fund. For details on the fund's Investment Policy please see the Prospectus. Relevant risks associated with an investment in this fund are shown below and should be carefully considered before making any investment. Past Performance is not a guide to future performance and may not be repeated. The value of investments and the income from them may go down as well as up and investors may not get back the amounts originally invested. Exchange rate changes may cause the value of investments to fall as well as rise. Performance data does not take into account any commissions and costs, if any, charged when units or shares of any fund, as applicable, are issued and redeemed.

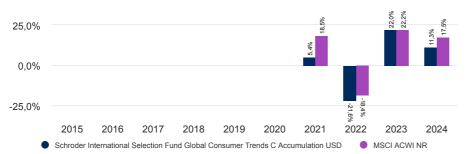
Share class performance (%)

Cumulative performance	1 month	3 months	YTD	1 year	3 years	5 years	Since inception
Share class (Net)	3,3	14,5	12,6	21,3	67,0	65,0	64,0
Comparator	4,5	11,5	10,0	16,2	61,6	89,6	75,2

Annualized performance (%)	3 years	5 years	Since inception
Share class (Net)	18,6	10,5	9,5
Comparator	17,3	13,7	10,8

Discrete yearly performance (%)	Jun 15 - Jun 16	- Jun	- Jun	- Jun	- Jun	Jun 20 - Jun 21	- Jun	- Jun	- Jun	Jun 24 - Jun 25
Share class (Net)	-	-	-	-	-	42,9	-30,9	29,7	6,1	21,3
Comparator	-	-	-	-	-	39,3	-15,8	16,5	19,4	16,2

Performance over 10 years (%)



Past performance is not a reliable indicator of future results, prices of shares and the income from them may fall as well as rise and investors may not get back the amount originally invested.

Exchange rate movements may cause the value of investments to fall as well as rise. Annualised Figures are calculated as geometric average to show what an investor would earn over a period of time if the annual return was compounded. Actual figures are available on request.

Fund facts

Fund manager Managed fund since Fund management company	William Piercy 01.10.2023 Schroder Investment Management (Europe) S.A.
Domicile	Luxembourg
Fund launch date	13.01.2020
Share class launch date	13.01.2020
Fund base currency	USD
Share class currency	USD
Fund size (Million)	USD 12,41
Number of holdings	40
Comparator	MSCI ACWI NR
Share price end of month	USD 164,0497
Dealing frequency	Daily
Dealing cut off time	13.00 Luxembourg time on a Dealing Day
Distribution frequency	No Distribution
High/Low annual return	22 / -21.6

Fees & expenses

Max entry charge Annual management fee	1,00% 0,750%
Ongoing charge	1,07%
Redemption fee	0,00%
TER	1.04%

Purchase details

Minimum initial subscription	USD 1.000 ; EUR 1.000 or their near equivalent in any other freely convertible currency.
Codes	
ISIN	LU2096785865
Bloomberg	SCSCLCU LX
SEDOL	BKPF9J1

Risk considerations

Concentration risk: The fund may be concentrated in a limited number of geographical regions, industry sectors, markets and/or individual positions. This may result in large changes in the value of the fund, both up or down.

Counterparty risk: The fund may have contractual agreements with counterparties. If a counterparty is unable to fulfil their obligations, the sum that they owe to the fund may be lost in part or in whole.

Currency risk: If the fund's investments are denominated in currencies different to the fund's base currency, the fund may lose value as a result of movements in foreign exchange rates, otherwise known as currency rates. If the investor holds a share class in a different currency to the base currency of the fund, investors may be exposed to losses as a result of movements in currency rates.

Derivatives risk: Derivatives, which are financial instruments deriving their value from an underlying asset, may be used for investment purposes and/ or to manage the portfolio efficiently. A derivative may not perform as expected, may create losses greater than the cost of the derivative and may result in losses to the fund.

Liquidity risk: In difficult market conditions, the fund may not be able to sell a security for full value or at all. This could affect performance and could cause the fund to defer or suspend redemptions of its shares, meaning investors may not be able to have immediate access to their holdings.

Market risk: The value of investments can go up and down and an investor may not get back the amount initially invested.

Operational risk: Operational processes, including those related to the safekeeping of assets, may fail. This may result in losses to the fund.

Performance risk: Investment objectives express an intended result but there is no guarantee that such a result will be achieved. Depending on market conditions and the macro economic environment, investment objectives may become more difficult to achieve. **Sustainability risk:** The fund has environmental and/or social characteristics. This means it may have limited exposure to some companies, industries or sectors and may forego certain investment opportunities, or dispose of certain holdings, that do not align with its

sustainability criteria chosen by the investment manager. The fund may invest in companies that do not reflect the beliefs and values of any particular investor.

Summary risk indicator (SRI)

LOWER RISK Potentially lower reward 1 2 3 4 5 6 7

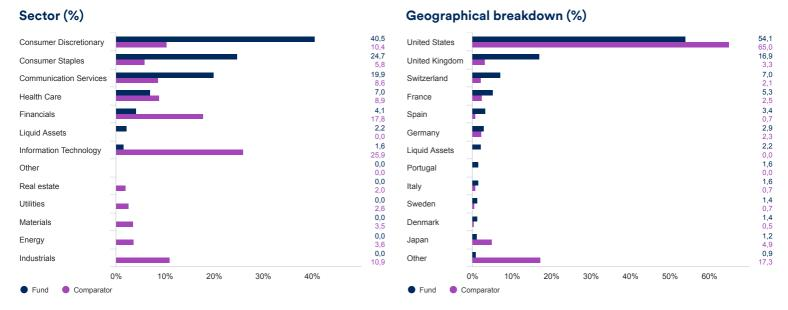
The risk category was calculated using historical performance data (or indicative fund performance during periods of suspension) and may not be a reliable indicator of the fund's future risk profile. The fund's risk category is not guaranteed to remain fixed. Please see the Key Information Document for more information.

Risk statistics & financial ratios

	Fund	Comparator
Annual volatility (%) (3y)	16,3	14,8
Alpha (%) (3y)	0,8	-
Beta (3y)	1,0	-
Sharpe ratio (3y)	0,8	0,8
Information ratio (3y)	0,2	-
Dividend Yield (%)	1,3	-
Price to book	4,9	-
Price to earnings	30,3	-

Source: Morningstar. The above ratios are based on bid to bid price based performance data. These financial ratios refer to the average of the equity holdings contained in the fund's portfolio and in the benchmark (if mentioned) respectively.

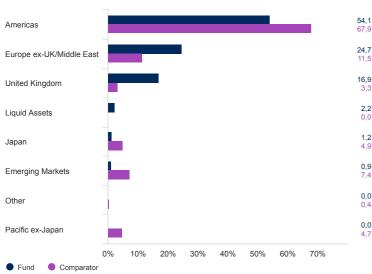
Asset allocation



Schroders Schroder International Selection Fund Global Consumer Trends

C Accumulation USD | Data as at 30.06.2025

Region (%)



Source: Schroders. Top holdings and asset allocation are at fund level.

Additional Info

Name of the manager, trustee and/or custodian and relevant contact details

Management Company Schroder Investment Management (Europe) S.A. 5, rue Höhenhof

1736 Senningerberg, Grand Duchy of Luxembourg Tel.: +27 87 806 9602 / +27 63 617 9954 Website: www.schroders.co.za Email: Southafrica@schroders.com

Mandatory Disclosures

a. Collective investment schemes are generally medium to long-term investments;

b. The value of participatory interests or the investment may go down as well as up;

c. Past performance is not necessarily a guide to future performance; d. Collective investment schemes are traded at ruling prices and can engage in borrowing and scrip lending;

e. A schedule of fees and charges and maximum commissions is

available on request from the management company;

f. The management company does not provide any guarantee either with respect to the capital or the return of a portfolio;

g. The management company has a right to close the portfolio to new investors in order to manage it more efficiently in accordance with its mandate.

Custodian

J.P. Morgan Bank Luxembourg S.A., European Bank & Business Centre 6 route de Trèves, 2633 Senningerberg Grand Duchy of Luxembourg

Information relating to changes in fund manager, investment objective, benchmark and corporate action information

On 08.04.2025 the funds name changed from Schroder ISF Changing Lifestyles to Schroder ISF Global Consumer Trends On 31.03.2025 Nick Pearson & Remi Olu-Pitan replaced Nick Pearson, Remi Olu-Pitan & Johanna Kryklund as fund manager.

Top 10 holdings (%)

Holding name	%
Netflix Inc	5,3
Meta Platforms Inc	5,1
Amazon.com Inc	4,6
MercadoLibre Inc	4,3
Mastercard Inc	4,1
Cie Financiere Richemont SA	3,8
Haleon PLC	3,7
Industria de Diseno Textil SA	3,4
Chocoladefabriken Lindt & Spruengli AG	3,2
Spotify Technology SA	3,2

Equity Fund Distribution dates and value distributed per participatory interest over the past 12 months

Please refer to the dividend calendar on the following website: https://www.schroders.com/en-za/za/intermediary/literature/ The net asset value of the portfolio is published daily on the following website:

https://www.schroders.com/en-za/za/intermediary/fund-centre/

Asset Manager

Schroder Investment Management Limited, 1 London Wall Place London EC2Y 5AU United Kingdom Tel: (+44) 20 7658 7941 Fax: (+44) 20 7658 3512 Website: www.schroders.com

C Accumulation USD | Data as at 30.06.2025

Important information

This document does not constitute an offer to anyone, or a solicitation by anyone, to subscribe for shares of Schroder International Selection Fund (the"Company"). Nothing in this document should be construed as advice and is therefore not a recommendation to buy or sell shares. Performance is calculated for the portfolio and individual investor performance may differ as a result of initial fees, the actual investment date, the date of reinvestment and dividend withholding tax. Subscriptions for shares of the Company can only be made on the basis of its Minimum Disclosure Document and prospectus, together with the latest audited annual report (and subsequent unaudited semi-annual report, if published), copies of which can be obtained, free of charge, from Schroder Investment Management (Europe) S.A. Schroders has expressed its own views and opinions in this document and these may change. All important information relating to this fund can be found in the fund's Prospectus and KIID / KID. Issued by Schroder Investment Management Ltd registration number: 01893220 (Incorporated in England and Wales) authorised and regulated in the UK by the Financial Conduct Authority and an authorised financial services provider in South Africa FSP No: 48998. Source of all performance data, unless otherwise stated: Morningstar - bid to bid, net income reinvested, net of fees. The timing of the data shown on this page and the frequency of report updates such as the KID/KIID may differ. The data is correct on the publication date shown on all material. Please contact the Fund Manager for further explanation. Information herein is believed to be reliable but Schroders does not warrant its completeness or accuracy. The data contained in this document has been sourced by Schroders and should be independently verified. Third party data is owned or licenced by the data provider and may not be reproduced, extracted or used for any other purpose without the data provider's consent. Neither Schroders, nor the data provider, will have any liability in connection with the third-party data. © Morningstar 2025. All Rights Reserved. The information contained herein: (1) is proprietaryto Morningstar and/or its content providers; (2) may not be copied or distributed; and (3) is not warranted to be accurate, complete or timely. Neither Morningstar nor its content providers are responsible for any damages or losses arising from any use of this information. Past performance is no guarantee of future results. MSCI index: Source: MSCI. The MSCI information may only be used for your internal use, may not be reproduced or redisseminated in any form and may not be used as a basis for or a component of any financial instruments or products or indices. None of the MSCI information is intended to constitute investment advice or a recommendation to make (or refrain from making) any kind of investment decision and may not be relied on as such. Historical data and analysis should not be taken as an indication or guarantee of any future performance analysis, forecast or prediction. The MSCI information is provided on an "as is" basis and the user of this information assumes the entire risk of any use made of this information. MSCI, each of its affiliates and each other person involved in or related to compiling, computing or creating any MSCI information (collectively, the "MSCI Parties") expressly disclaims all warranties (including, without limitation, any warranties of originality, accuracy, completeness, timeliness, non-infringement, merchantability and fitness for a particular purpose) with respect to this information. Without limiting any of the foregoing, in no event shall any MSCI Party have any liability for any direct, indirect, special, incidental, punitive, consequential (including, without limitation, lost profits) or any other damages. (www.msci.com)